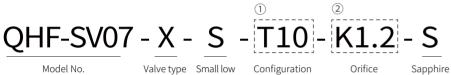
### SV-07 Selector Valve



www.runzeliuti.com

- Support a variety of flow path collocation which meets the needs of different customers.
- Runze patented product, sapphire valve rotor and stator, which resist to corrosion, high-pressure, high-temperature and high wear resistance, biocompatible and suitable for a variety of special media
- Supports multiple communication: RS232/RS485/CAN bus
- · High efficiency and maintenance-free
- Small footprint suits limited spaces.
- · Widely used in environmental analysis instruments, laboratory analyzers, medical analysis equipment, and chromatographic analyzers, etc.

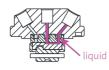


(1)			(2)	
T6	6-port		K1.0	Orifice 1.0mm
T8	8-port		K1.2	Orifice 1.2mm
T10	10-port		K3.0	Orifice 3.0mm
T12	12-port			10 norts supp
T16	16-port			
T16	16-port	only 6/8 ports s 3.mm orifice		

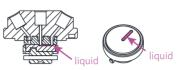
#### **Technical Parameter**

Configuration	6/8/10-port	12-port	16-port		
Orifice	1.2mm	1.0mm	1.0mm		
Dead Volume	Port to Port 27.5μl Rotor Slot Volume 5.41μl	Port to Port 22.43µl Rotor Slot Volume 6.08µl	Port to Port 33.68µl Rotor Slot Volume 10.4µl		
Wetted material	PCTFE Valve head、Sapphire rotor and stator				
Pressure rating	0-0.3Mpa (air) / 0-1.6Mpa (w	ater)			
Origin detection	Auto reset to initial position	when powered on (this function	on can be opened or closed)		
Liquid temperature	0-150°C				
Connection	1/4-28UNF	1/4-28UNF			
Replaceable parts	Stator replaceable, sealed rotor irreplaceable				
Transposition	Random start to any specific port				
Driver	Non-optional				
Valve drive	≤2s/circle	≤2s/circle	≤3.3s/circle		
Baud rate	RS232/RS485: 9600bps, 19200bps, 38400bps, 57600bps, 115200bps CAN: 100Kbps, 200Kbps, 500Kbps, 1Mbps				
Address & Parameter setting	Via communication				
Power supply	DC24V/3A	DC24V/3A			
Power	25W				
Operating temperature	-10°C~+50°C				
Operating humidity	<80% relative humidity, non-condensing				
Dimension (L*W*H)	60*51*150mm	60*51*160.5mm	60*51*179.5mm		
Net Weight	0.73kg	0.86kg	1.02kg		

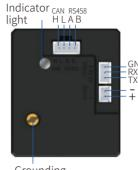
#### **Port-to-Port Volume**



#### **Rotor Slot Volume**



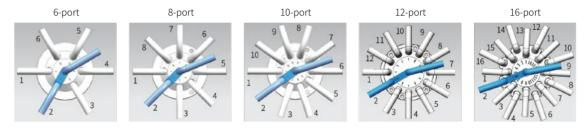
#### **Driver Port**



Gro	unding

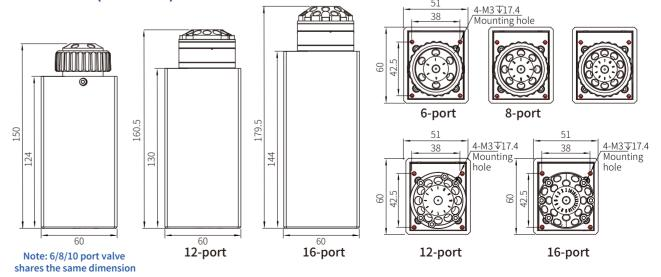
Port	Description	
+	DC24V Positive	
-	DC24V Negative	
TX	RS232 Data Input	
RX	RS232 Data Output	
GND	GND	
Н	CANH	
L	CANL	
Α	RS485A	
В	RS485B	

#### **Flow Configuration**



- 1. Center port is public port, valve switch to specific port by programming control
- 2. Wetted material PCTFE valve head and sapphire valve rotor and stator, non-metal, anti-corrosive, anti-high temperature, wear resistance
- 3. Flow configuration 6/8/10/12/16 port and orifice 1.0/1.2mm to meet different applications
- 4. Reset position SV-07 valve resets by CCW (non-changeable), rotor stays between port 1 and maximum port, and the public port disconnected with any port when valve at reset status
- 5. OEM service RUNZE supports special flow path design and customize, and its flow path configuration can meet the most common applications. RUZNE already declared the patent of a typical cross-contamination-free flow path solution, widely used in various analysis industries, and can provide overall flow path solutions for different needs of customers

#### **Dimension (Unit: mm)**



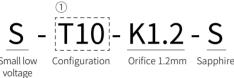
Multiport Valve

### Smart SV-04 Selector Valve



- Runze patented product, sapphire valve rotor and stator, which resist to corrosion, high-pressure, high-temperature and high wear resistance, biocompatible and suitable for a variety of special media
- · Much smaller size, beneficial to miniaturization of instruments and equipment
- Support various communication: RS232/RS485/CAN bus
- High efficiency and maintenance-free
- Widely used in environmental analyzers, medical analysis equipment and other high-precision analysis instruments



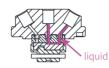


1	
T6	6-port
T8	8-port
T10	10-port

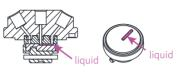
#### **Technical Parameter**

Configuration	6/8/10 port
Orifice	1.2mm
Wetted material	PCTFE valve head, Sapphire rotor/stator
Dead volume	Port to port volume 27.5μl Rotor Slot Volume 5.4μl
Pressure rating	0-0.3Mpa (air) / 0-0.6Mpa (water)
Origin detection	Auto reset to initial position when powered on (this function can be opened or closed)
Liquid temperature	0-150°C
Connection	1/4-28UNF
Replaceable parts	Stator replaceable, sealed rotor irreplaceable
Transposition	Random start to any specific port
Driver	Non-optional
Valve drive	≤4s/circle
Max. torque	4N/m
Communication	RS232/RS485/CAN
Baud rate	RS232/RS485: 9600bps, 19200bps, 38400bps, 57600bps, 115200bps CAN: 100Kbps, 200Kbps, 500Kbps, 1Mbps
Address & Parameter setting	Via communication
Power supply	DC24V/1A
Power	22W
Operating temperature	0°C-50°C
Operating humidity	<80% relative humidity, non-condensing
Dimension (L*W*H)	63.7*50.4*115.2mm
Net weight	0.437kg

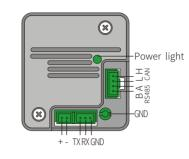
#### **Port-to-Port Volume**



#### **Rotor Slot Volume**



#### **Driver Port**



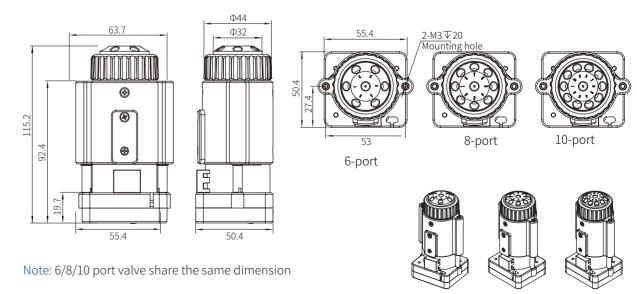
Port	Description
+	DC24V Positive
-	DC24V Negative
TX	RS232 Data Input
RX	RS232 Data Output
GND	GND
Н	CAN H
L	CAN L
А	RS485 A
В	RS485 B

#### **Flow Path**

6-port 8-port 10-port

- 1. Center port is public port, valve switch to specific port by programming control
- 2. Wetted material PCTFE valve head and sapphire valve rotor and stator, non-metal, anti corrosive anti high temperature, wear resistance
- 3. Flow configuration 6/8/10 port and 1.2mm orifice to meat different applications
- 4. Reset position SV-04 valve reset by CCW (non-changeable), rotor stay between port 1 and maximum port, public port disconnected with any port when valve at reset position
- 5. OEM service RUNZE support special flow path design and customize

#### **Dimension (unit: mm)**





### **LV50**

- LV50 series intelligent switching valve can achieve basic programming, which can realize the port switching in accordance with the predetermined logical sequence
- LV50 can be regarded as a programmable control switching valve. The logical sequence, stay time (hour/minute/second), and cycle index can be preset through the keypad. The interface function is clear and intuitive, operations such as adding and deleting items can be easily performed
- Widely used in instruments for environmental monitoring, experimental analysis, medical analysis, chromatographs, etc

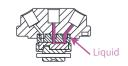
#### Interface Introduction

- 1. Query Operation: In the home screen, press the "PAGE/up/down key" to query the content of a member.
- 2. Edit Operation: In the main interface or any query interface, press the "EDIT" key to enter the item edit selection interface.
- 3. Running Operation: In the main interface, press the "ON/OFF" key to start the switching valve control flow.
- 4. Bridge Operation Mode: In special circumstances, when RS485 communication is required to control internal or external switching valves, bridge operation mode is needed.

#### **Product Parameters**

Valve head	Compatible with universal switching valves figured with 6 or more ports in RUNZE protocol				
Cycle index	Support 1~9999 times loop, or 0000 means infinite loop				
Number of members	Support 1~999 members, at least 1 member				
Rotary encoder control interface	Has a nicer man-machine conversation interface				
Power supply	DC24V±10%				
Power	20W				
Working environment	Temperature range: 0 ∼ 40°C; Relative humidity <80%		80%		
Weight	1.58kg~1.68kg				
IP rate	IP31				
	6/8/10 ports	12 ports	16 ports		
Dimension	200*100*93mm	205*100*93mm	210*100*93mm		

#### Port-to-port Volume

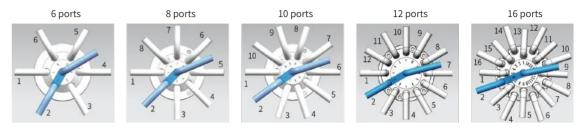


#### Rotor Slot Volume



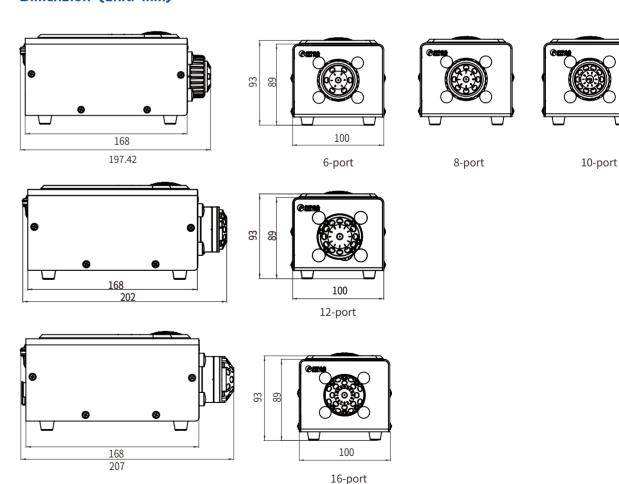
# Flow Configuration

The central hole is the common port. Multi-channel switching is available via the rotor. The flow diagram is as follows:



- 1. Wetted material PCTFE valve head and sapphire valve rotor and stator, non-metal, anti-corrosive, anti high temperature, wear resistance
- 2. Flow configuration 6/8/10/12/16 ports and 1.2mm orifice to meat different application
- 3. OEM service RUNZE support special flow path design and customize
- 4. Reset position the valve reset by CCW (non-changeable), rotor stay between port 1 and maximum port, public port disconnected with any port when valve at reset position

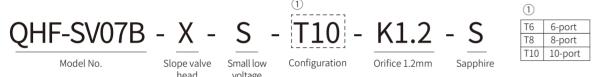
#### Dimension (unit: mm)





## **SV-07B** Injector Valve

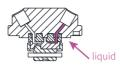
- Support a variety of flow path collocation by back and forth switching of two positions which meets the needs of different customers
- Runze patented product, sapphire valve rotor and stator, which resist to corrosion, high-pressure, high-temperature and high wear resistance, biocompatible and suitable for a variety of spe-
- Supports multiple communication: RS232/RS485/CAN bus
- High efficiency and maintenance-free
- · Widely used in a variety of analysis equipment such as environmental analysis instruments, medical analysis instruments, non-standard sampling facilities in high-precision, etc.



#### **Technical Parameter**

Configuration	6-port	8-port	10-port	
Orifice	1.2mm			
Rotor Slot Volume	Port to Port 28.121μl Rotor slot Volume 5.207μl	Port to Port 28.67µl Rotor slot Volume 5.756µl	Port to Port 28.129μl Rotor slot Volume 5.215μl	
Wetted material	PCTFE, Sapphire rotor/stator			
Pressure rating	0-0.3Mpa (air) / 0-1.6Mpa (water)			
Origin detection	Auto reset to initial position v	when powered on (this function	can be opened or closed)	
Liquid temperature	0-150°C			
Connection	1/4-28UNF			
Replaceable parts	Stator replaceable, sealed rotor irreplaceable			
Transposition	Random start to any specific port			
Driver	Non-optional			
Valve drive	≤2s/circle	≤2s/circle	≤3.3s/circle	
Baud rate	RS232/RS485: 9600bps, 19200bps, 38400bps, 57600bps, 115200bps CAN: 100Kbps, 200Kbps, 500Kbps, 1Mbps		15200bps	
Address & Parameter setting	Via communication			
Power supply	DC24V/3A			
Power	25W			
Operating temperature	-10°C~+50°C			
Operating humidity	<80% relative humidity, non-condensing			
Dimension (L*W*H)	60*51*150mm			
Net Weight	0.73kg			

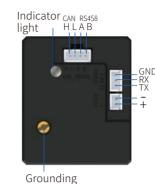
#### **Port-to-Port Volume**



#### **Rotor Slot Volume**

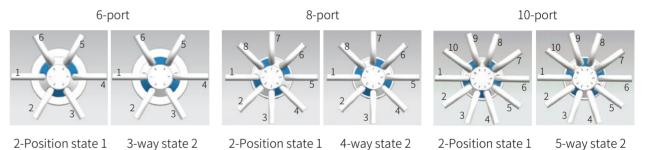


#### **Driver Port**

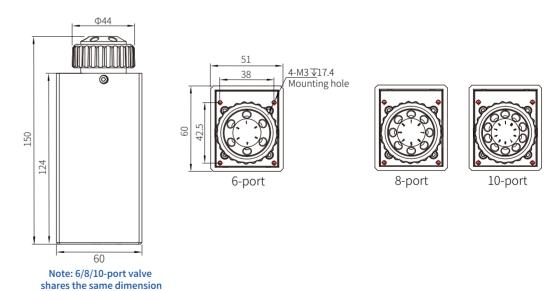


Port	Description	
+	DC24V Positive	
-	DC24V Negative	
TX	RS232 Data Input	
RX	RS232 Data Output	
GND	GND	
Н	CANH	
L	CANL	
А	RS485A	
В	RS485B	

### **Flow Configuration**



#### **Dimension (Unit: mm)**



Multiport Valve

# Smart SV-04B Injector Valve



- Back and forth switching of two positions
- Runze patented product, sapphire valve rotor and stator, which resist to corrosion, high-pressure, high-temperature and high wear resistance, biocompatible and suitable for a variety of special media
- Small footprint suits limited spaces
- Available with 6, 8, 10 ports and 1.2mm orifice
- Supports multiple communication: RS232/RS485/CAN bus
- High efficiency and maintenance-free
- · Low pressure injectors are available with fittings for tubing OD1.6/2.0/2.5/3.0/3.175/3.2mm

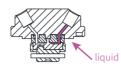


(1)	
T6	6-port
T8	8-port
T10	10-port

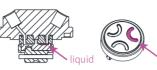
#### **Technical Parameter**

Configuration	6-port	8-port	10-port	
Orifice	1.2mm			
Dead Volume	Port-to-Port 28.121μl Rotor slot Volume 5.207μl	Port-to-Port 28.67μl Rotor slot Volume 5.756μl	Port-to-Port 28.129μl Rotor slot Volume 5.215μl	
Wetted material	PCTFE, Sapphire rotor/stator			
Pressure rating	0-0.3Mpa (air) / 0-0.6Mpa (w	ater)		
Origin detection	Auto reset to initial position when powered on (this function can be opened or closed)			
Liquid temperature	0-150°C			
Connection	1/4-28UNF			
Replaceable parts	Stator replaceable, sealed rotor irreplaceable			
Transposition	Random start to any specific port			
Driver	Non-optional			
Valve drive	≤4s/circle			
Baud rate	RS232/RS485: 9600bps, 19200bps, 38400bps, 57600bps, 115200bps CAN: 100Kbps, 200Kbps, 500Kbps, 1Mbps			
Address & Parameter setting	Via communication			
Power supply	DC24V/1A			
Power	22W			
Operating temperature	0°C~+50°C			
Operating humidity	<80% relative humidity, non-condensing			
Dimension (L*W*H)	63.7*50.4*115.2mm			
Net Weight	0.437kg			

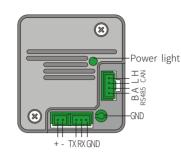
#### **Port-to-Port Volume**



#### **Rotor Slot Volume**

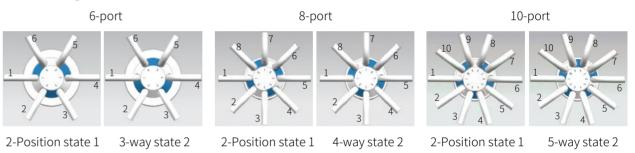


#### **Driver Port**

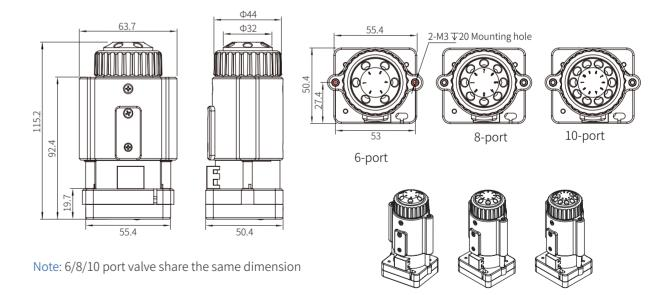


Port	Description		
+	DC24V Positive		
-	DC24V Negative		
TX	RS232 Data Input		
RX	RS232 Data Output		
GND	GND		
Н	CAN H		
L	CAN L		
Α	RS485 A		
В	RS485 B		

#### **Flow Configuration**



#### **Dimension (unit: mm)**



Multiport Valve

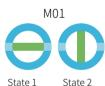
# Mrv-OIB High Pressure Valve



- Anti positive pressure 1.2Mpa amd negative pressure 0.06Mpa, current valve working status can be feedback via DC3.3-24V input voltage
- Plane switching structure design to ensure high dispensing stability at liquid outlet without any liquid fluctuation and pulse
- Valve body can be heated up to 80°C
- Compared to common solenoid valve, Mrv-01B valve body won't get heated even under long time working and much longer service life than common solenoid valve



#### **Valve Type**













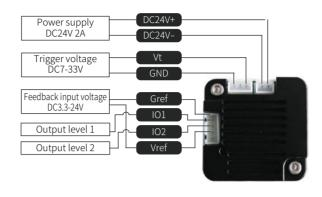




#### **Technical Parameter**

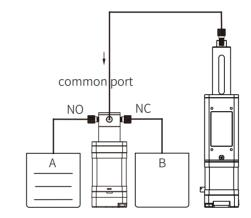
Orifice	1.5mm	1.5mm				
Wetted material	PCTFE va	PCTFE valve head, Sapphire rotor/stator				
Valve model	M01	M02	M03	M04	M05	
Dead Volume	52.93µl	50.68µl	52.93µl	101.35μl	51.32μΙ	
Pressure rating	0-1.0Mpa	0-1.0Mpa (air) / 0-1.2Mpa (water)				
Liquid temperature	0°C-80°C	0°C-80°C				
Connection	1/4-28UN	1/4-28UNF				
Replaceable parts	Stator rep	Stator replaceable, rotor sealed irreplaceable				
Driver	Non-optional					
Valve drive	≤530ms(	≤530ms(response time)				
Trigger signal	DC7-33V	DC7-33V				
Freedback input signal	DC3.3V-24	DC3.3V-24V high low level output				
Power supply	DC24V/1A					
Max. current	2A	2A				
Power	15W					
Operating temperature	0°C-50°C					
Operating humidity	<70% rela	<70% relative humidity, non-condensing				
Dimension (L*W*H)	42.1*42.1	42.1*42.1*120.9 mm				
Net Weight	0.487kg					

#### **Driver Port**



Port	Description		
DC24V(+)	DC24V positive		
DC24V(-)	DC24V negative		
Vt	External trigger voltage(DC7~33V)		
GND	GND		
Gref	External reference voltage GND(-)		
101	Output level 1		
102	Output level 2		
Vref	External reference input voltage(+)		

#### **Application**



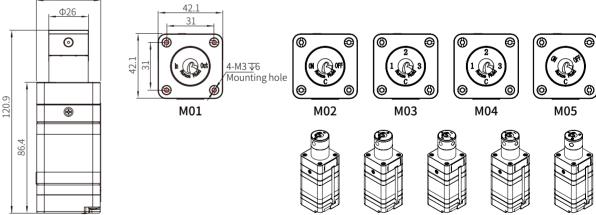
#### Mrv-01B & MiNi SY-04

- 1. Mrv-01B M02 valve & MiNi SY-04 connected
- 2. Working process:

To make syringe pump suction liquid, power on Mrv-01B valve, NO (normally open) and common port of Mrv-01B valve connected, pump suction liquid from box A into syringe pump;

To make syringe pump discharge liquid, power on Mrv-01B valve, NO (normally open) closed, NC (normally close) opened and connected with common port, pump discharge liquid from syringe into box B.

#### **Dimension (unit: mm)**



Note: Mrv-01B M01 M02 M03 M04 M05 share the same dimension